# Carney Park Disc Golf Caddy Book



### **RULES**

1. SAFETY comes first. Watch for pedestrians before making ANY and ALL throws. Please wait a few moments for pedestrians, animals, cars, etc.

### 2. OUT of BOUNDS (OB)

If your disc lands on or over any roads or fences:

- There is a one stroke penalty for landing OB
- · Determine last location where your disc was "safe" prior to going OB
- · You are permitted one meter of relief from any OB line
- If your disc is "touching" safe, it is considered safe and you are permitted relief

### 3. MANDOS (OB)

Your disc must fly on the proper side of any MANDO. If you miss the MANDO, your drop zone is adjacent to the MANDO and there is a one stroke penalty.

### HOLES

**HOLE #1 (364 feet = Par 3) - Field Hole** (basket is behind the short fence) **OB =** Over the long fence, and on or over the road to the left

**Kids tee -** Soccer post closest to the basket, stand to the left of the goal post (facing the post)

**HOLE #2 (281 feet = Par 3)** - Fence on the right is **NOT** OB. Bushes on the left are "nasty" thorn bushes.

OB = over the fence in the dog park and on the large cement pad

Kids tee = End of the Youth Sports field fence

### **HOLE #3** (189 feet = Par 3) - Dog Leg Left

MANDO to the right side of the broken tree at the end of the fence line. If you miss this MANDO tree, the drop zone is between the tree and the sign. You are **NOT** permitted to throw "over" the dog park.

**OB** = over the fence

**Kids tee =** At the "bend", between the tree and the green marketing box (at the Drop Zone)

### **HOLE #4** (132 feet = Par 3) - Tunnel Shot

**OB** = in the construction area and on any concrete

Kids tee = At the tree by the construction area

### **HOLE #5** (386 feet = Par 3) - Death Putt

**OB =** On or over the road and on the pavilion

**Kids tee =** Corner of the volleyball sand pit, closest to the basket on the field side (vs. the road side)

### **HOLE #6** (282 feet = Par 3) - Island Basket

If your disc lands in or on top of the netting, there is no penalty. The drop zone is at the end of the fence near the opening. The only safe area is on the right side of the road... until the basket.

**OB** = On or over the road to the left

Kids tee = Right side of the batting cage building, straight look at the basket

### HOLE #7 (410 feet = Par 4) - Baseball Lake

NOTE: the bushes on the left like to "eat" discs.

**OB =** Over the fence on the right and on or over the road to the left

**Kids tee =** White painted paver, "in line" with Cabin #2 (in the middle of the fairway).

### **HOLE #8 (339 feet = Par 3) - 2nd Baseball Lake (**same bushes)

OB = Over the fence on the right and on or over the road to the left

**Kids tee =** Halfway between the orange tree on the hill and the softball field fence

### **HOLE #9** (162 feet = Par 3)

NOTE: the thorn bushes on the hill side. Only the grass on the left side of the road is safe. You must re-tee if your disc never crosses safe.

**OB =** On-or-Over the road to the right.

**Kids tee =** On the right (field) side of the road, across from the steps near the big bush

### **HOLE #10** (114 feet = Par 3) - Super Short Hole

**OB =** On or over the road to the right

Kids tee = Stand to the left of the second tree stump

**HOLE #11 (162 feet = Par 3) - Up Hill** All grass is safe... any direction **OB = On any road** 

**Kids tee =** Right side of the light pole on the corner (on the field 7 side of the road)

### **HOLE #12** (176 feet = Par 3)

If your disc lands "in" the netting on the left, your disc is safe.

**OB** = over any fence, on the sidewalk or concrete stairs, on the large concrete pad or on the roof any of the buildings

**Kids tee =** Back edge of the dugout (throwing from the sidewalk)

### **HOLE #13** (388 feet = Par 3) - Field Hole

OB = on or under the large bleachers and on or over the road to the right

Kids tee = The corner of the large bleachers closest to the basket

### **HOLE #14** (410 feet = Par 4) - Double MANDO

Your disc must go between the left and right poles (above or below does not matter). The drop zone for the Double MANDO is between the poles **OB** = over any fence

**Kids tee =** Between the football field light pole and the bleachers

### HOLE #15 (205 feet = Par 3) - Hidden Basket behind the fence

OB = on the large concrete area and on or over the road to the left

**Kids tee =** Edge of the recycling bins (straight look at the basket)

### **HOLE #16** (137 feet = Par 3)

OB = on any concrete area, on or over the road, over fence

Kids tee = 1st stump - Keep same as adults for tournaments

### **HOLE #17** (302 feet = Par 3)

On or under the metal bleachers is considered SAFE

**OB =** Concrete bleachers, over any fence, on or over the road on the left

**Kids tee =** Edge of the concrete bleachers, closest to the basket

### **HOLE #18** (140 feet = Par 3)

The grass on both sides of the road is safe, except for over the road behind the basket (near the parked cars

**OB =** On the road and on the grass over the road, behind the basket

Kids tee = Gap in the fence near the golf driving range



### Reference Point: Concrete squares

Note: Place flags 1.5 meters apart



#2

### Reference Point: 2nd fence post








### **Reference Point:** Tree










### Reference Point: Horseshoes



Reference Point: Bleachers / Green Pole












### Reference Point: Picnic Table



# Reference Point: Concrete Square





## Reference Point: Volleyball Pit



### #14

### Reference Point: Tree






Reference
Point:
Playground



#16

Reference
Point:
Pavement box



# Reference Point: 2nd fence post

